






CD40522 WITH CIM0325

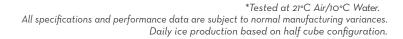
## **Features**

- Only 22" (559 mm) wide.
- · Storage 55 kg.
- · Turbo Dispense dispenses 113g of ice per second.
- Power Clean allows access to the bin for easy cleaning without moving the ice machine. Interlock safety switch turns off machine agitation when top-front access panel is removed.
- 102 mm foam insulation for maximum ice preservation - no more quick melting ice.
- Constructed from corrosion-resistant stainless steel and fingerprint-proof plastic.
- Great for hard water, food safety and tight spaces.
- · User friendly push-to-dispense operation.
- Warranty: 3 years parts & labour





ICE PRODUCTION FOR OPTIONAL CUBE ICE MAKERS-KG PER 24 HOURS*						
Model Number	CIMo325	CIMo525	CIMo825	CIM1125		
Air	132	240	418	425		
Voltage	220-240/50/1	220-240/50/1	220-240/50/1	220-240/50/1		







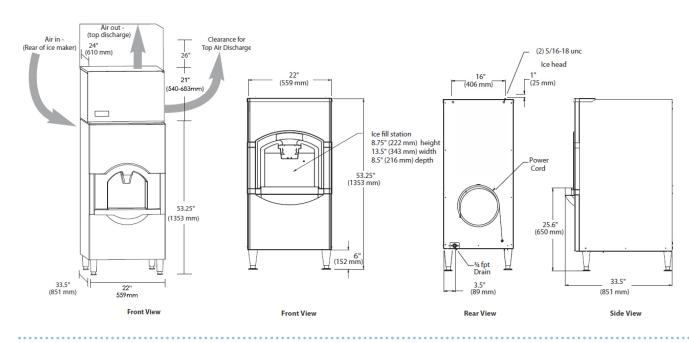












## **Operating Requirements**

MINIMUI		MAXIMUM	
		50Hz	
Ambient Temp. Range Air	10°C	43°C	
Water Temp.	4.4°C	32°C	
Water Pressure	1.4 BAR	4.1 BAR	

## Dimensions (dispenser only)

ALL MODELS						
W x D x H (mm)	559 x 851 x 1,353					

## **Specifications**

Model Number	Dispenser	<b>ARI Bin Storage</b>	Voltage	Min. Circuit	Max Fuse
	Operation	lbs (kg)	Characteristics	Ampacity	Size
CD40522	Push	55	230/50/1	2.1	15

Note #1: Model CD40522 dispensers accept all 22" CIM Series™ Cube Ice Makers. Note #2: CD40522 Series units do not require an Adaptor and Bin Level Kit.

NOTES: Number of Wires: Approx. Shipping Weight lbs (kg): Refrigerant Type: \*Cordset included

3 (including ground) 105 R4O4A