

IMPROVE YOUR ICE MACHINES PRODUCTION



The exclusive Chilltech water treament system lowers water temperature to incoming ice makers. This results in significantly reduced ice maker cycle times while lowering the KWH consumption up to 30% and increasing ice making capacity up to 30% or more!





Benefits

- Increases ice production up to 30% or more!
- Lowers KWH consuption by up to 30%
- Stand alone product
- No Electricity required
- Easily connects to cold water feed line
- 2 year parts warranty

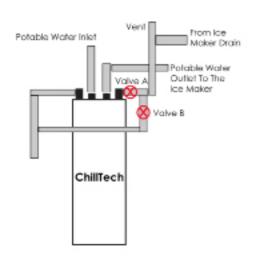
MODELS

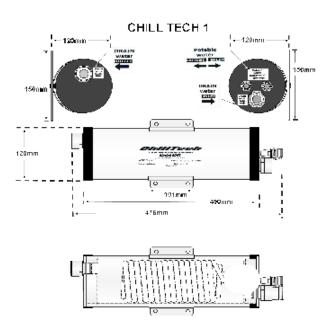
Chilltech 1 up to 272kg per day cuber-Chilltech 2 up to 600 kg per day cuber



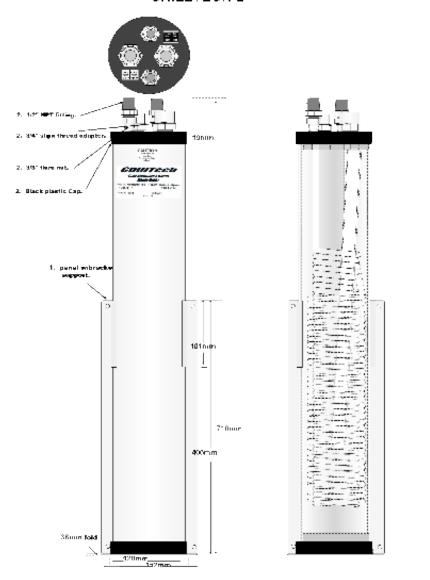
DIMENSIONS

TYPICAL INSTALLATION





CHILLTECH 2



188510